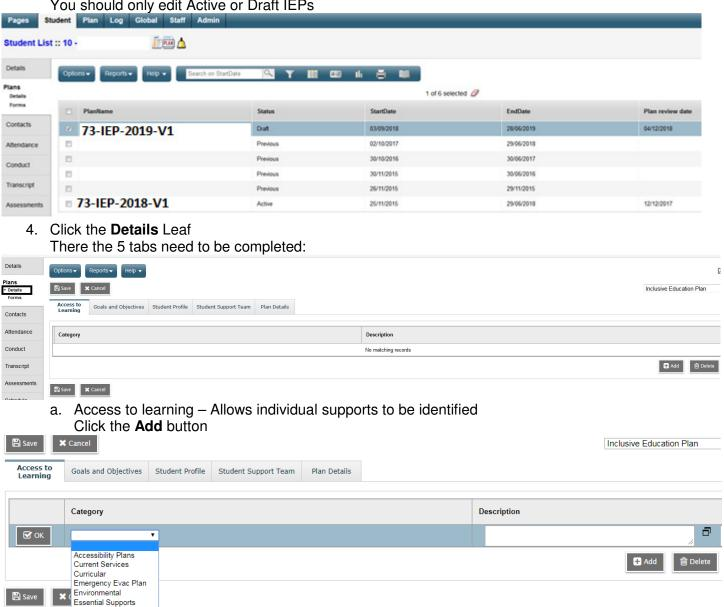


March 12, 2018 Version 3.0

Editing and Writing IEPs

In the Student Services view.

- 1. Click the **Student** Top Tab, and find the student.
- 2. Click the **Plans** side tab
- Select the IEP you wish to edit. SD73 IEPs are named: <u>73-IEP-YYYY-V#</u>
 You should only edit Active or Draft IEPs



Ensure that Current Services, Parent/ Guardian Consultation and Emergency Evacuation Plan (students who may have some physical challenges) are included in this list

Other

Parent/Guard Consult Universal Supports

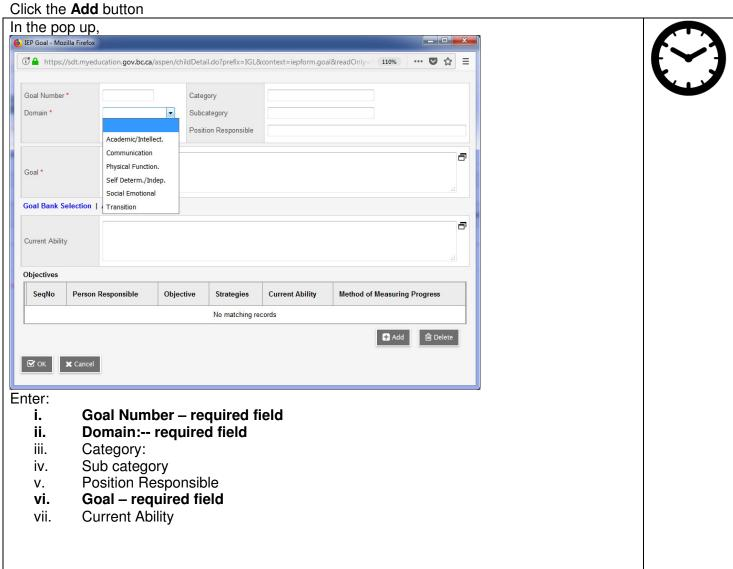


March 12, 2018 Version 3.0

Editing and Writing IEPs

b. Goals and Objectives

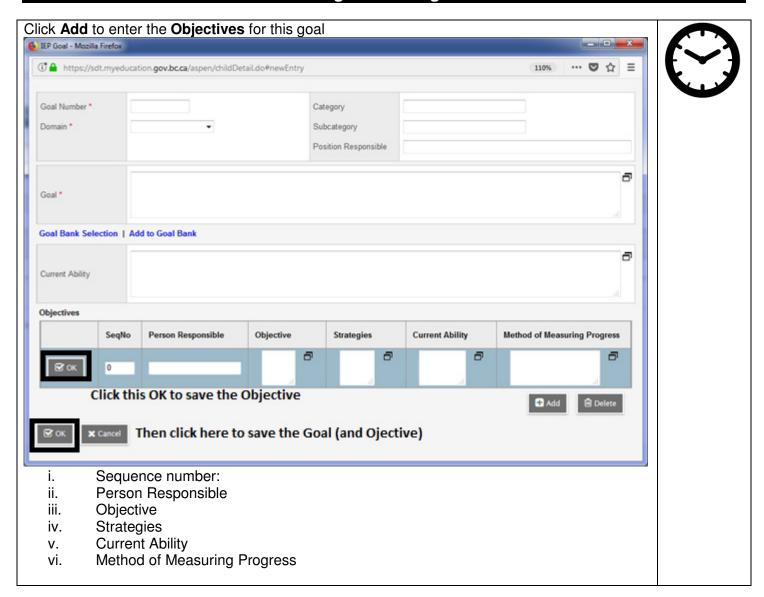






March 12, 2018 Version 3.0

Editing and Writing IEPs



c. Student Profile



- i. My Interests:
- ii. My Learning Preferences
- iii. What You Need to Know About Me
- iv. Strengths
- v. Stretches
- vi. Functional Needs Assessment
 - i. Must include: Previous Assessments AND Diagnosis / Medical Information



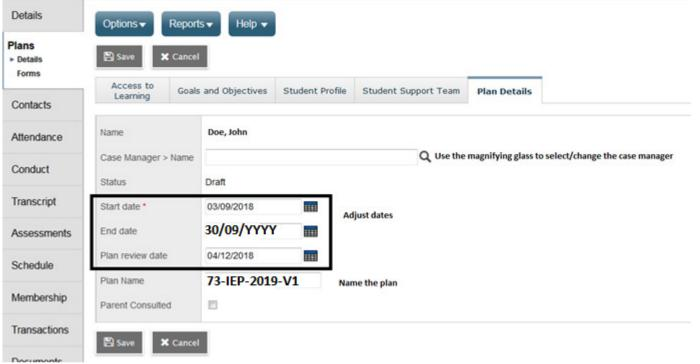
March 12, 2018 Version 3.0

Editing and Writing IEPs

d. Student Support Team



e. Plan Details



Start date: is either:

- a. October 1st, YYYY,
- b. If after October 1st, then the first day after the student was designated,
- c. If after October 1st then the first day after a student grade was changed, or
- d. On a renewed IEP the start date of the renewed IEP

End date is September 30th of the next school year

Plan Review Date: the day the plan is to be reviewed – in the spring of the appropriate year

Plan Name: 73-IEP-YYYY-V#

Parent consulted: check this box when parents have been consulted